

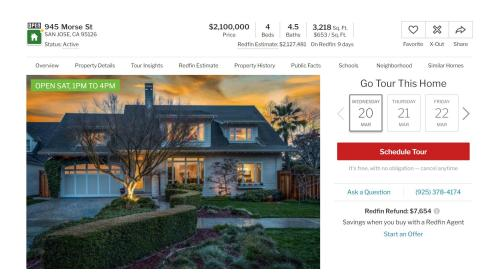
House Health

Joshua Lory (VMware)
Danesh Irani (Google)
Sachin Thakkar (VMware)
Amit Bansal (Applied Materials)
Sudhir Chauhan (Verizon Media)
Ravi Shankar (Informatica)





Understanding the Health of a Home

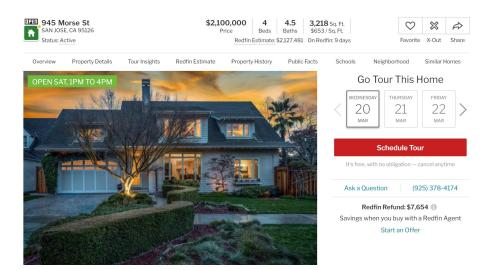









Understanding the Health of a Home









Buyers & Sellers

Property Investors (**)

<u>Inspections</u>

Overwhelming financial decision.

Understand health of property portfolio

\$400 on average

Lack of construction & natural hazard knowledge.

Difficulty managing multiple properties & organizing repairs

Hard to determine repairs, risks and costs

Buyers: What to bid? 8-10 homes viewed in a buying cycle.

No standard or comparison info

Sellers: Make suggested fixes prior to sale & get top price.





What if we had Carfax for houses?

The standard in vehicle health

Sells vehicle reports to buyers and dealers

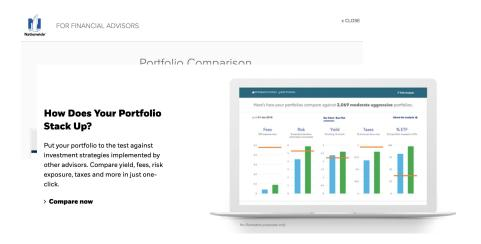






A House is one of the largest investments

Lots of investment analysis tools...



... but for homes?








House Health

House Health provides an easy to understand snapshot of a home's health by simplifying home inspections and public property data.

With a few clicks, receive a Home Inspection with Health Score, ranked repair recommendations, local cost estimates, as well as relative health of your home in comparison to others in your city or state.

- Save hundreds in inspection fees
- Save thousands in repairs
- Retain and increase home value





Market Size



Total Available Market







Market Share



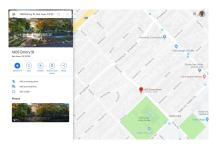


Minimum Viable Product

1. Schedule a House Health Inspection



3. Login to view your home(s)



2. We analyze w/ public property info



4. Receive House Health Report







Business Model







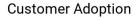
Market Adoption

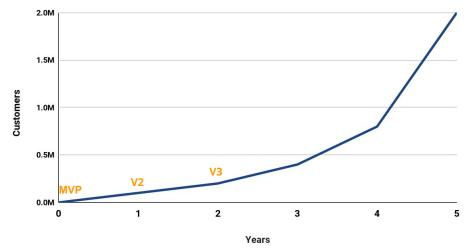
Customer Adoption

MVP	Buyers & Sellers
v2.0	Service Provider Advertising Property Investors
v3.0	Data Licensing Agreements → Zillow & Redfin → Banks and Insurance

Geo Rollout











Competitive Landscape

Digital Home Inspectors





Real Estate Indexes





Real Estate Data Platforms









Finance

	1 st Year	2 nd Year	3 rd Year	4 th Year	5 th Year
Revenue	\$0	\$0	\$12	\$48	\$98
Cost of Revenue	\$1.7	\$2.5	\$3.8	\$5.7	\$8.6
Gross Income	\$(1.7)	\$(2.4)	\$8	\$42	\$90
Operating Expenses	\$2.5	\$4.7	\$7.1	\$10.6	\$16
Net Income	\$(4.2)	\$(7.2)	\$1	\$31	\$74

Table in Millions of USD

In Close

Seeking **\$5M** in seed for development, marketing, expenses and launch of MVP

Market	Advantage	Growth
2M users 2020-2025	1st to standardize home health	Subscription
\$140M Revenue	Incentives for Buyers, Sellers & Contractors	Property Management
2020-2025	Easy to use application saves	Service Advertising
\$1.9T U.S Housing Market	time	Data Licensing Agreements







Let's create a new standard in real estate together.





Amit Bansal amitkbansal@yahoo.com Engineering Director, Applied Materials



Dr. Danesh Irani
danesh.i@gmail.com
AI/ML Sr. Engineer, Google



Joshua Lory joshua.lory@gmail.com Director of Product, VMware



Ravi Challa rshankars@gmail.com Data Architecture, Informatica



Sachin Thakkar sthakkar@gmail.com Engineering Director, VMware



Sudhir Chauhan sudhirc12@yahoo.com Principal Engineer, Verizon Media

